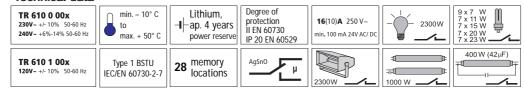


Technical data



info

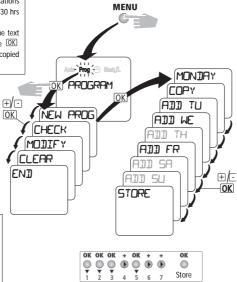
Formation of day groups

If the same switching times are active on several days of the week, they occupy just one memory location. 28 memory locations are available, e.g. Monday - Friday 7.30 hrs ON

Group formation: In answer to the text question Copy, decide by pressing the OK key that the day program should be copied to another day of the week.

Programming the switching time

Switching times for lighting systems, machines, ventilation systems, alarm systems etc.



action

Example: Switching on the lighting of a sports hall on Mon., Tues., Thurs., Fri. from 7.30h until 12h.

Programming example:

Select **Prog** by pressing the MENU key. Select **New** by pressing the look key. Select **New** by pressing the \odot or \bigcirc . Store your selection by pressing the \odot key. Select **ON** or OFF by pressing \odot or \bigcirc . Store your selection by pressing OK Set the hours and minutes by pressing the ⊕ or ⊖ key.

Store selection by pressing OK.

To store this day of the week only: Select weekday by pressing $\,\oplus\,$ or $\,\ominus\,$

Select store by pressing ⊕ Store by pressing OK

To copy to other days of the week: Store **copy** by pressing OK

Select weekday by pressing $\,\oplus$ or $\,\ominus\,$. Store by pressing OK

To leave out a day of the week, skip by pressing the

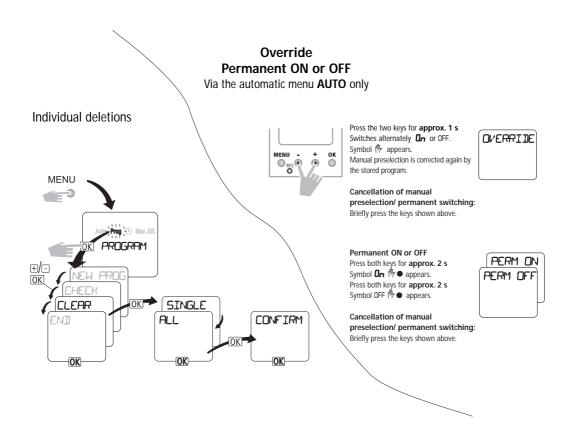
key.

Finally select the **store** display by pressing ① Store your selection by pressing OK.

info

When programming an ON and OFF switching time, e.g. 9 AM, a switch-off at 9 AM always has priority. **Program review:** Following programming the timer makes a program review back to midnight and then sets the correct switching chatter.

switching status.



Setting/ correcting the date and time summer/winter time info Automatic summer/winter time action correction According to version the timer is pre-MENU Read the text display first of all. programmed ex-works complete with Select by pressing the ⊕ key or ⊝ key. Store by pressing the OK key. the change-over. Should you switch off the automatic facility or wish to alter it, **≱cej** (∰an JU first of all read the text display. DAT/TIME Select by pressing $\,\oplus\,$ or $\,\ominus\,$. Store by pressing OK . YEAR ⊕/⊡ MONTH info ⊕/⊡ DAY Free Prog to select sum/win change-over other than EUR-GB-USA. Select sum/win, and after with sum/win. Store with OK . Select rule FREE – with buttons und OK HOUR 04 99 EUROPE MINUTE **(** 63 SUM/WIN USA/CAN WITH 5/W FREE NO SU/WI

TIMEGUARD LTD, Victory Park, 400 Edgware Road London NW2 6ND Tel. 0181/4508944; Fax: 0181/4525143

PETER WARBURTON PTY. LIMITED, 64 Brittania Road, Castle Hill NSW 2154, Australia, Tel.: (02) 9899 2908, Fax: (02) 9899 4486