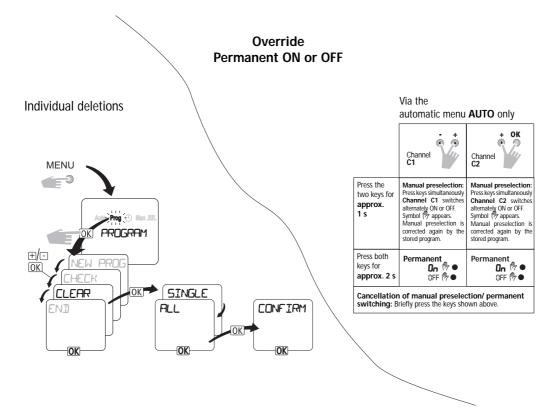
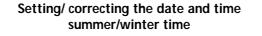


Technical data

TR 612 0 xxx 230V~ +/- 10% 50-60 Hz 240V~ +6%-14% 50-60 Hz	min. – 10° C to max. + 50° C	Lithium, ap. 4 years power reserve	Degree of protection II EN 60730 IP 20 EN 60529	2x 16 (10) A 250 V~ min. 100 mA 24V AC/ DC		9 x 7 W 7 x 11 W 7 x 15 W 7 x 20 W 7 x 23 W
TR 612 1 xxx 120V~ +/- 10% 50-60 Hz	Type 1 BSTU IEC/EN 60730-2-7	42 memory locations	AgSn0	2300W	тр 1000 W	400 W (42µF)

Programming the switching time info Switching times for lighting systems, machines, Formation of day groups If the same switching times are active on sever-al days of the week, they occupy just one memory location. 42 memory locations are ventilation systems, alarm systems etc. action MENU **Example:** Switching on the lighting of a sports hall on Mon., Tues., Thurs., Fri. from 7.30h until 12h. available, e.g. Monday – Friday 7.30 hrs ON. Group formation: In answer to the text question Copy, decide by pressing the OK key that the day program should be copied to ano-Programming example: Select **Prog** by pressing the <u>MENU</u> key. Store your selection by pressing the <u>OK</u> key. Select **New** by pressing the \bigcirc or \bigcirc . Store your selection by pressing the <u>OK</u> key. ther day of the week. Prog 🕙 Mariji. MONJAY PROGRAM COPY Select channel C1 or C2 by pressing \oplus or \odot . Store your selection by pressing $\bigcirc \mathbb{K}$. Set the hours and minutes by pressing the \odot or ⊕/⊡ ADD TU NEW PROG <u>OK</u> (ajj we CHECK ILLA TH \odot key. Store selection by pressing $\bigcirc K$. To store this day of the week only: END AJJ SA Select weekday by pressing \oplus or \odot ⊞∕⊡ AJJ SU Select store by pressing ① OK Store by pressing \bigcirc . **To copy to other days of the week:** Store **copy** by pressing \bigcirc . Select weekday by pressing \bigcirc or \bigcirc . STORE info When programming an ON and OFF switching time, e.g. 9 AM, a switch off at 9 AM always has priority. **Program review:** Following programming the timer makes a program review back to midnight and then sets the correct switching status. Store by pressing OK To leave out a day of the week, skip by pressing the \oplus key. Finally select the **store** display by pressing \oplus . OK OK OK + OK + + •</td OK Store your selection by pressing OK. Store





in the second second

DAT/TIME

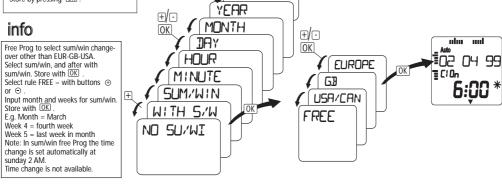
C

MENU

info

Automatic summer/winter time correction

According to version the timer is preprogrammed ex-works complete with the change-over. Should you switch off the automatic facility or wish to alter it, first of all read the text display. Select by pressing $\,\oplus\,$ or $\,\odot\,$ Store by pressing OK .



TIMEGUARD LTD, Victory Park, 400 Edgware Road London NW2 6ND Tel. 0181/4508944; Fax: 0181/4525143

PETER WARBURTON PTY. LIMITED, 64 Brittania Road, Castle Hill NSW 2154, Australia, Tel.: (02) 9899 2908, Fax: (02) 9899 4486

action

Read the text display first of all.

Select by pressing the \oplus key or \odot key. Store by pressing the \overline{OK} key.

und